

# PRODUCT DATASHEET P MR16 35 36° 4.6 W/3000 K GU5.3

PARATHOM MR16 | Low-voltage LED reflector lamps MR16 with retrofit pin base



### **AREAS OF APPLICATION**

- Shops
- Hospitality
- Museums, art galleries
- Residential interiors
- As a downlight for marking walkways, doors, stairs, etc.
- Spotlighting for accents
- Display cabinets and shop windows
- Spotlighting heat-sensitive objects such as food, plants, etc.
- Outdoor applications only in suitable luminaires

## **PRODUCT BENEFITS**

- Long lifetime of up to 15,000 h
- Low energy consumption
- Easy replacement of halogen lamps due to compact full glass design and single optic
- Instant 100 % light, no warm-up time
- Ideal for economical spotlighting

#### **PRODUCT FEATURES**

- Professional LED alternative to low voltage halogen lamps
- Made in Germany (versions up to 35 W)
- Mercury-free lamps



# **TECHNICAL DATA**

# Electrical data

| Rated wattage                            | 4.60 W |
|--|--------|
| Nominal wattage                          | 4.60 W |
| Nominal voltage                          | 12 V   |
| Claimed equiv. conventional lamp power   | 35 W   |
| Max. lamp no. on circuit break. 10 A (B) | 21     |
| Max. lamp no. on circuit break. 16 A (B) | 35     |
| Power factor λ                           | > 0.50 |

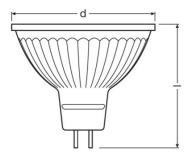
## Photometrical data

| Nominal luminous flux                   | 350 lm     |
|---|------------|
| Rated luminous flux                     | 350 lm     |
| Rated color temperature                 | 3000 K     |
| Lumen main.fact.at end of nom.life time | 0.70       |
| Light color (designation)               | Warm White |
| Color temperature                       | 3000 K     |
| Luminous flux                           | 350 lm     |
| Color rendering index Ra                | ≥80        |
| Standard deviation of color matching    | ≤6 sdcm    |
| Color rendering index Ra                | ≥80        |
| Nominal useful luminous flux 90°        | 350 lm     |
| Rated useful luminous flux 90°          | 350 lm     |
| Rated peak intensity                    | 950 cd     |

# Light technical data

| Beam angle                         | 36 °     |
|------------------------------------|----------|
| Warm-up time (60 %)                | < 0.50 s |
| Starting time                      | < 0.5 s  |
| Nominal beam angle                 | 36 °     |
| Rated beam angle (half peak value) | 36.00 °  |

# Dimensions & weight



| Overall length   | 46.0 mm |
|------------------|---------|
| Diameter         | 51.0 mm |
| Outer bulb       | MR51    |
| Length           | 46.0 mm |
| Maximum diameter | 51.0 mm |

# Temperatures & operating conditions

| Maximum temperature at tc test point | 77 °C |
|--------------------------------------|-------|
| ·                                    |       |

## Lifespan

| Nominal lamp life time     | 15000 h |
|----------------------------|---------|
| Rated lamp life time       | 15000 h |
| Number of switching cycles | 100000  |

# Additional product data

| Base (standard designation) | GU5.3  |
|-----------------------------|--|
| Mercury content             | 0.0 mg   |
| Mercury-free                | Yes  |
| Show WEEE picto             | Yes  |
| Product remark              | All technical parameters apply to the entire lamp/Due to the complex production process for light-emitting diodes, the typical values shown for the technical LED parameters are purely statistical values that do not necessarily match the actual technical parameters of each individual product, which can vary from the typical value |

# Capabilities

| Dimmable | No |
|----------|----|
|          |    |

## Certificates & standards

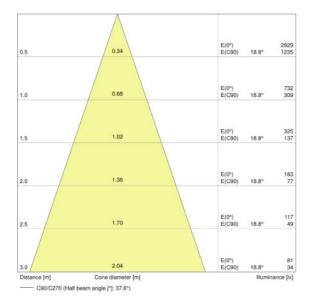
| E CC :                  |    |
|-------------------------|----|
| Energy efficiency class | A+ |
|                         |    |

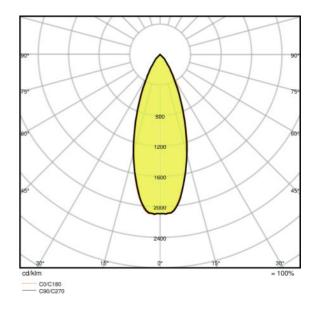
| Energy consumption 5 kWh/1000h |
|--------------------------------|
|--------------------------------|

# Country-specific categorizations

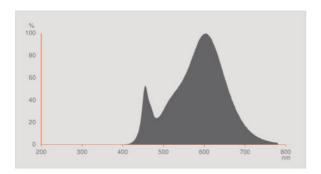
| Order reference | LEDPMR163536 4, |  |
|-----------------|-----------------|--|
|                 |                 |  |

# Light Distribution





LDC typ cone LDC typ polar



Spectral power distribution

### **EQUIPMENT / ACCESSORIES**

- Equipped with high-power LEDs

### LOGISTICAL DATA

| Product code  | Product description                 | Packaging unit<br>(Pieces/Unit) | Dimensions (length x width x height) | Volume   | Gross weight |
|---------------|-------------------------------------|---------------------------------|--------------------------------------|----------|--------------|
| 4058075815513 | P MR16 35 36° 4.6<br>W/3000 K GU5.3 | Shipping carton box<br>10       | 257 mm x 110 mm x<br>70 mm           | 1.98 dm³ | 498.00 g     |

The mentioned product code describes the smallest quantity unit which can be ordered. One shipping unit can contain one or more single products. When placing an order, for the quantity please enter single or multiples of a shipping unit.

## **REFERENCES / LINKS**

For further products and actual information concerning LED lamps see

www.ledvance.com/ledlamps

For Guarantee see

www.ledvance.com/guarantee

Further information see

www.ledvance.com/low-voltage-ledlamps

### **DISCLAIMER**

Subject to change without notice. Errors and omission excepted. Always make sure to use the most recent release.